# Control point based representation of inellipses of triangles\*

#### Imre Juhász

Department of Descriptive Geometry, University of Miskolc, Hungary agtji@uni-miskolc.hu

Submitted April 12, 2012 — Accepted May 20, 2012

#### Abstract

We provide a control point based parametric description of inellipses of triangles, where the control points are the vertices of the triangle themselves. We also show, how to convert remarkable inellipses defined by their Brianchon point to control point based description.

Keywords: inellipse, cyclic basis, rational trigonometric curve, Brianchon point

MSC: 65D17, 68U07

#### 1. Introduction

It is well known from elementary projective geometry that there is a two-parameter family of ellipses that are within a given non-degenerate triangle and touch its three sides. Such ellipses can easily be constructed in the traditional way (by means of ruler and compasses), or their implicit equation can be determined. We provide a method using which one can determine the parametric form of these ellipses in a fairly simple way.

Nowadays, in Computer Aided Geometric Design (CAGD) curves are represented mainly in the form

$$\begin{cases} \mathbf{g}(u) = \sum_{j=0}^{n} F_{j}(u) \mathbf{d}_{j} \\ F_{j}: [a, b] \to \mathbb{R}, \ u \in [a, b] \subset \mathbb{R}, \ \mathbf{d}_{j} \in \mathbb{R}^{\delta}, \ \delta \geq 2 \end{cases}$$

 $<sup>^*</sup>$ This research was carried out as a part of the TAMOP-4.2.1.B-10/2/KONV-2010-0001 project with support by the European Union, co-financed by the European Social Fund.

where  $\mathbf{d}_j$  are called control points and  $F_j(u)$  are blending functions. (The most well-known blending functions are Bernstein polynomials and normalized B-spline basis functions, cf. [4].)

## 2. Cyclic curves and their rational extension

In [7] a new set of blending functions - called cyclic basis - have been introduced that are suitable for the description of closed trigonometric curves (the coordinate functions of which are trigonometric polynomials). The cyclic basis of the vector space

$$\mathcal{V}_n = \langle 1, \cos(u), \sin(u), \dots, \cos(nu), \sin(nu) \rangle$$

of trigonometric polynomials of degree at most  $n \geq 1$  is

$$\left\{ C_{i,n} \left( u \right) = \frac{c_n}{2^n} \left( 1 + \cos \left( u + i \frac{2\pi}{2n+1} \right) \right)^n : u \in [-\pi, \pi] \right\}_{i=0}^{2n}, \tag{2.1}$$

where constant

$$c_n = \frac{2^{2n}}{(2n+1)\binom{2n}{n}}$$

fulfills the recursion

$$\begin{cases} c_1 = \frac{2}{3}, \\ c_n = \frac{2n}{2n+1}c_{n-1}, n \ge 2. \end{cases}$$

Observe, that basis (2.1) consists of  $2\pi$ -periodic functions, thus we can study the properties of this basis and the corresponding curve on any interval of length  $2\pi$ .

By means of these basis functions we can specify cyclic curves in the following way.

#### **Definition 2.1.** The curve

$$\mathbf{a}(u) = \sum_{i=0}^{2n} C_{i,n}(u) \, \mathbf{d}_i, \ u \in [-\pi, \pi],$$
 (2.2)

is called cyclic curve of degree  $n \geq 1$  that is uniquely determined by its control points  $\mathbf{d}_i \in \mathbb{R}^{\delta}$ ,  $(\delta \geq 2)$  and basis functions (2.1).

Cyclic curves have the following advantageous properties:

- singularity free parametrization (the curve is of  $C^{\infty}$  continuity at all regular points and at singular points non-vanishing left and right derivatives exist);
- convex hull property;
- cyclic symmetry (the shape of the curve does not change when its control points are cyclically permuted);

- closure for the affine transformation of their control points;
- pseudo local controllability;
- variation diminishing.

A simple exact formula has also been provided in [8] for the conversion from the traditional trigonometric representation to the control points based cyclic one. This facilitates the exact control point based description of several remarkable closed curves, such as epi- and hypocycloids, Lissajous curves, torus knots and foliums.

Associating weights with control points of curve (2.2) we can describe closed rational trigonometric polynomial curves in the form

$$\begin{cases}
\mathbf{g}(u) = \sum_{i=0}^{2n} \mathbf{d}_{i} R_{i,n}(u) \\
R_{i,n}(u) = \frac{w_{i} C_{i,n}(u)}{2n}, u \in [-\pi, \pi] \\
\sum_{j=0}^{2n} w_{j} C_{j,n}(u)
\end{cases}, u \in [-\pi, \pi]$$
(2.3)

where  $0 \leq w_i \in \mathbb{R}$ ,  $\left(\sum_{i=0}^{2n} w_i \neq 0\right)$  are the associated weights (cf. [5]). When all weights are equal, we obtain the cyclic curve (2.2) as a special case.

Curve (2.3) can also be considered as the central projection of the curve

$$\mathbf{g}^{w}\left(u\right) = \sum_{i=0}^{2n} C_{i,n}\left(u\right) \begin{bmatrix} w_{i} \mathbf{d}_{i} \\ w_{i} \end{bmatrix}, u \in \left[-\pi, \pi\right]$$

in the  $\delta+1$  dimensional space from the origin on to the  $\delta$  dimensional hyperplane w=1 (assuming that the last coordinate of space  $\mathbb{R}^{\delta+1}$  is denoted by w). Curve  $\mathbf{g}^w$  is called the pre-image of curve  $\mathbf{g}$ . This central projection concept facilitates to study the properties of curve  $\mathbf{g}$ . Curve  $\mathbf{g}$  inherits all properties of  $\mathbf{g}^w$  that are invariant under central projection, such as continuity, incidence, colinearity and variation diminishing. Curve (2.3) is closed for the projective transformation of its control points, i.e. the curve determined by the transformed control points coincides with the transformed curve. The transformation has to be performed in the pre-image space, therefore not only control points but weights will also be altered.

## 3. Inellipses of a triangle

Inellipses of a non-degenerate triangle can be constructed by applying the theorem of Brianchon (cf. [2]). The implicit representation of them can also be determined cf. [9]. We provide a control point based parametric representation of inellipses, by means of rational trigonometric curves (2.3).

In [7] the following theorem has been proved.

**Theorem 3.1.** If n = 1 the curve (2.2) is the ellipse that touches the sides of the control triangle at its midpoints, and the centre of the ellipse is the centroid of the triangle, i.e. the ellipse is the Steiner inellipse of the control triangle.

In order to describe all inellipses of a triangle, we consider the case n=1 of the rational extension of cyclic curves. Let us denote the position vectors of the vertices of the given triangle by  $\mathbf{c}_0$ ,  $\mathbf{c}_1$  and  $\mathbf{c}_2$ . The rational trigonometric curve of degree one, determined by these points (as control points) is

$$\begin{cases}
\mathbf{g}(u) = \sum_{i=0}^{2} R_{i,1}(u) \mathbf{c}_{i}, \ u \in [-\pi, \pi], w_{i} > 0 \\
R_{i,1}(u) = \frac{w_{i} C_{i,n}(u)}{\sum_{j=0}^{2} w_{j} C_{j,n}(u)} \\
C_{i,1}(u) = \frac{1}{3} \left( 1 + \cos \left( u + \frac{2\pi i}{3} \right) \right)
\end{cases}$$
(3.1)

Weights are determined up to a non-zero scaling factor, i.e. weights  $w_i$  and  $\lambda w_i$ ,  $0 < \lambda \in \mathbb{R}$  specify the same curve, therefore we can assume without the loss of generality that  $w_0 = 1$ . Curve (3.1) is also an ellipse, since it is a central projection of an ellipse that does not intersect the vanishing plane if the weights are non-negative (cf. Fig. 1).

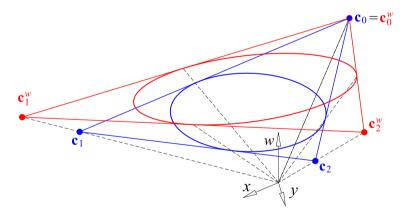


Figure 1: The inscribed ellipse (blue) and its pre-image (red).

Substituting  $\pi, \pi/3$  and  $-\pi/3$  into  $R_{i,1}(u)$  we obtain the values

	$R_{0,1}\left(u\right)$	$R_{1,1}\left(u\right)$	$R_{2,1}\left( u\right)$
$\pi$	0	$\frac{w_1}{w_1 + w_2}$	$1 - \frac{w_1}{w_1 + w_2}$
$\pi/3$	$\frac{1}{1+w_2}$	0	$1 - \frac{1}{1+w_2}$
$-\pi/3$	$\frac{1}{1+w_1}$	$1 - \frac{1}{1+w_1}$	0

which means that the ellipse touches the sides of the control triangle at its

points

$$\mathbf{m}_{2} = \frac{1}{1+w_{1}} \mathbf{c}_{0} + \left(1 - \frac{1}{1+w_{1}}\right) \mathbf{c}_{1},$$

$$\mathbf{m}_{0} = \frac{w_{1}}{w_{1}+w_{2}} \mathbf{c}_{1} + \left(1 - \frac{w_{1}}{w_{1}+w_{2}}\right) \mathbf{c}_{2},$$

$$\mathbf{m}_{1} = \frac{1}{1+w_{2}} \mathbf{c}_{0} + \left(1 - \frac{1}{1+w_{2}}\right) \mathbf{c}_{2}.$$
(3.2)

Thus, the curve

$$\mathbf{g}(u) = \frac{\mathbf{c}_0 C_{0,1}(u) + w_1 \mathbf{c}_1 C_{1,1}(u) + w_2 \mathbf{c}_2 C_{2,1}(u)}{C_{0,1}(u) + w_1 C_{1,1}(u) + w_2 C_{2,1}(u)}$$
(3.3)

is the parametric representation of the two-parameter  $(w_1, w_2 \in \mathbb{R})$  family of inellipses of the triangle with vertices  $\mathbf{c}_0, \mathbf{c}_1, \mathbf{c}_2$ , and the points of contact are determined by equalities (3.2).

Two points of contact can arbitrarily be chosen on the sides, from which weights can be determined that uniquely specifies the corresponding inellipse. Let us assume that points of contact  $\mathbf{m}_0$  and  $\mathbf{m}_1$  are specified on the sides  $\mathbf{c}_1\mathbf{c}_2$  and  $\mathbf{c}_0\mathbf{c}_2$ , respectively. Point  $\mathbf{m}_0$  can be written as a barycentric combination of points  $\mathbf{c}_1$  and  $\mathbf{c}_2$  in the form

$$\mathbf{m}_0 = \alpha \mathbf{c}_1 + (1 - \alpha) \mathbf{c}_2, \ \alpha \in (0, 1)$$

analogously

$$\mathbf{m}_1 = \beta \mathbf{c}_0 + (1 - \beta) \mathbf{c}_2, \ \beta \in (0, 1)$$

Since, the barycentric combination of points of straight line segments with respect to the endpoints is unique, we have the equalities

$$\alpha = \frac{w_1}{w_1 + w_2}, \, \beta = \frac{1}{1 + w_2}$$

from which we obtain the weights

$$w_2 = \frac{1-\beta}{\beta}, w_1 = \frac{\alpha(1-\beta)}{\beta(1-\alpha)}$$

that are needed for the representation (3.3).

There are several remarkable inellipses of triangles, a collection can be found at [9]. These are often specified by the trilinear coordinates of their Brianchon point. The Brianchon point of an inellipse of a triangle is the common point of those lines that join point of contacts with the opposite vertices of the triangle, cf. Fig. 2.

Trilinear coordinates  $(\alpha, \beta, \gamma)$  of a point **p** with respect to a reference triangle are an ordered triplet of numbers, each of which is proportional to the directed distance from **p** to one of the sides (cf. [10]). The relation between the directed distances and the trilinear coordinates is

$$a_1 = k\alpha, b_1 = k\beta, c_1 = k\gamma$$

$$k = \frac{2\Delta}{a\alpha + b\beta + c\gamma},$$
(3.4)

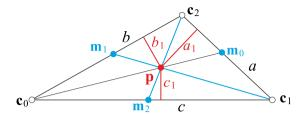


Figure 2: Trilinear coordinates.

where a, b, c denotes the length of the sides,  $a_1, b_1, c_1$  are the corresponding directed distances (cf. Fig. 2) and  $\Delta$  is the area of the triangle. Distances  $a_1, b_1, c_1$  are also called exact trilinear coordinates.

In what follows, we show how to compute the weights of an inellipse from the trilinear coordinates of its Brianchon point. Assuming that we know the trilinear coordinates  $(\alpha, \beta, \gamma)$  of the Brianchon point **p** of the inellipse, we can calculate its exact trilinear coordinates  $(a_1, b_1, c_1)$  by means of (3.4) and the barycentric coordinates  $(p_0, p_1, p_2)$  of **p** with respect to the vertices  $\mathbf{c}_0, \mathbf{c}_1, \mathbf{c}_2$  in the form

$$p_0 = \frac{aa_1}{2\Delta}, p_1 = \frac{bb_1}{2\Delta}, p_2 = \frac{cc_1}{2\Delta},$$

i.e.

$$\mathbf{p} = p_0 \mathbf{c}_0 + p_1 \mathbf{c}_1 + p_2 \mathbf{c}_2.$$

Since points of contact of the inellipse and the triangle are those points where the joining line of the Brianchon point and the vertices meet the opposite sides of the triangle (cf. Fig. 2), point of contact  $\mathbf{m}_2$  can be written in the form

$$\mathbf{m}_2 = \lambda \mathbf{c}_2 + (1 - \lambda) \mathbf{p}, \ \lambda \in \mathbb{R},$$

i.e.

$$\mathbf{m}_2 = \lambda \mathbf{c}_2 + (1 - \lambda) \left( p_0 \mathbf{c}_0 + p_1 \mathbf{c}_1 + p_2 \mathbf{c}_2 \right)$$
  
=  $(1 - \lambda) p_0 \mathbf{c}_0 + (1 - \lambda) p_1 \mathbf{c}_1 + (\lambda + (1 - \lambda) p_2) \mathbf{c}_2$ .

Point  $\mathbf{m}_2$  is on the side  $\mathbf{c}_0\mathbf{c}_1$ , thus

$$\lambda + (1 - \lambda) p_2 = 0$$

from which

$$\lambda = \frac{-p_2}{1 - p_2},$$

consequently

$$\mathbf{m}_2 = \frac{p_0}{1 - p_2} \mathbf{c}_0 + \frac{p_1}{1 - p_2} \mathbf{c}_1$$

$$= \frac{p_0}{1 - p_2} \mathbf{c}_0 + \left(1 - \frac{p_0}{1 - p_2}\right) \mathbf{c}_1.$$

Applying considerations above, points of contact  $\mathbf{m}_0$  and  $\mathbf{m}_1$  are

$$\mathbf{m}_{0} = \frac{p_{1}}{1 - p_{0}} \mathbf{c}_{1} + \left(1 - \frac{p_{1}}{1 - p_{0}}\right) \mathbf{c}_{2},$$

$$\mathbf{m}_{1} = \frac{p_{0}}{1 - p_{1}} \mathbf{c}_{0} + \left(1 - \frac{p_{0}}{1 - p_{1}}\right) \mathbf{c}_{2}.$$

The corresponding weights are

$$w_1 = \frac{\frac{p_1}{1 - p_0} \left( 1 - \frac{p_0}{1 - p_b} \right)}{\frac{p_0}{1 - p_1} \left( 1 - \frac{p_1}{1 - p_0} \right)} = \frac{p_1}{p_0}$$

and

$$w_2 = \frac{1 - \frac{p_0}{1 - p_1}}{\frac{p_0}{1 - p_1}} = \frac{p_2}{p_0},$$

i.e. the weights of the rational representation can easily be obtained from the barycentric coordinates of the Brianchon point. In the next subsection we specify the weights of some remarkable inellipses. We will assume that  $w_0 = 1$ .

#### 3.1. Incircle

Incircle can be considered as a special inellipse (of equal axes), the barycentric coordinates of its Brianchon point are

$$p_0 = \frac{-a^2 + b^2 + c^2 - 2bc}{a^2 + b^2 + c^2 - 2(ab + ac + bc)},$$

$$p_1 = \frac{a^2 - b^2 + c^2 - 2ac}{a^2 + b^2 + c^2 - 2(ab + ac + bc)},$$

$$p_2 = \frac{a^2 + b^2 - c^2 - 2ab}{a^2 + b^2 + c^2 - 2(ab + ac + bc)},$$

therefore the missing weights are

$$w_1 = \frac{b-a+c}{a-b+c},$$

$$w_2 = \frac{b-a+c}{a-b+c}.$$

## 3.2. Brocard inellipse

The Brocard inellipse of a triangle touches the sides at the intersections of the sides with the symmedians, cf. [1]. A symmedian of a triangle is a line obtained by reflecting a median with respect to the corresponding angular bisector, cf. Fig.3

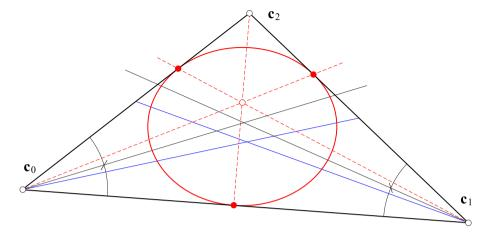


Figure 3: Brocard inellipse

Therefore, the Brianchon point of the Brocard inellipse is the symmedian point of the triangle, and its trilinear coordinates are

$$\alpha = a, \beta = b, \gamma = c,$$

from which we can compute its exact trilinear coordinates

$$a_1 = \frac{2\Delta a}{a^2 + b^2 + c^2},$$
 
$$b_1 = \frac{2\Delta b}{a^2 + b^2 + c^2},$$
 
$$c_1 = \frac{2\Delta c}{a^2 + b^2 + c^2}$$

and its barycentric coordinates

$$p_0 = \frac{a^2}{a^2 + b^2 + c^2},$$

$$p_1 = \frac{b^2}{a^2 + b^2 + c^2},$$

$$p_2 = \frac{c^2}{a^2 + b^2 + c^2}.$$

These determine the weights

$$w_1 = \frac{b^2}{a^2}$$
 and  $w_2 = \frac{c^2}{a^2}$ .

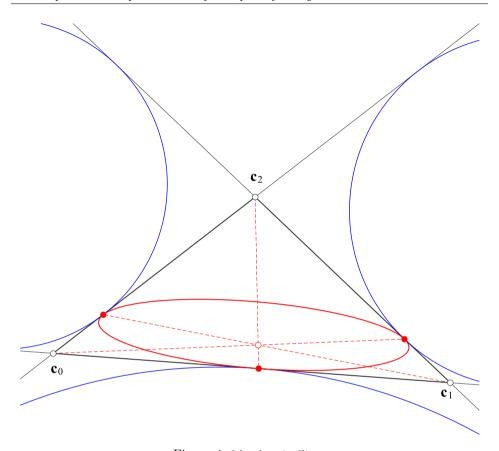


Figure 4: Mandart inellipse

## 3.3. Mandart inellipse

The Mandart inellipse (cf. [6], [3]) touches the three sides of the triangle at those points where the three external touching (extouch) circles do, cf. Fig. 4. The trilinear coordinates of the corresponding Brianchon point are

$$\alpha = \frac{-a+b+c}{a}, \ \beta = \frac{a-b+c}{b}, \ \gamma = \frac{a+b-c}{c}.$$

Its exact trilinear coordinates are

$$a_1 = \frac{2\Delta \left(-a+b+c\right)}{a\left(a+b+c\right)},$$
 
$$b_1 = \frac{2\Delta \left(a-b+c\right)}{b\left(a+b+c\right)},$$
 
$$c_1 = \frac{2\Delta \left(a+b-c\right)}{c\left(a+b+c\right)}$$

its barycentric coordinates are

$$p_{0} = \frac{-a+b+c}{a+b+c},$$

$$p_{1} = \frac{a-b+c}{a+b+c},$$

$$p_{2} = \frac{a+b-c}{a+b+c}$$

and the pending weights are

$$w_1 = \frac{a-b+c}{-a+b+c}$$
 and  $w_2 = \frac{a+b-c}{-a+b+c}$ .

### References

- CAVALLARO, V., On Brocard's Ellipse, National Mathematics Magazine, 14(8) (1940), 445–448.
- [2] COXETER, H. S. M., Projective Geometry (2nd ed.), Springer-Verlag, 1987.
- [3] Gibert, B., Generalized Mandart Conics, Forum Geometricorum, 4 (2004), 177–198.
- [4] HOSCHEK, J., LASSER, D., Fundamentals of Computer Aided Geometric Design, AK Peters, Wellesley, 1993.
- [5] JUHÁSZ, I., RÓTH, Á., Closed rational trigonometric curves and surfaces, Journal of Computational and Applied Mathematics, 234(8) (2010) 2390–2404 doi: 10.1016/j.cam.2010.03.009
- [6] MANDART, H., Sur une ellipse associée au triangle, Mathesis, 1894., 241–245.
- [7] RÓTH, Á., JUHÁSZ, I., SCHICHO, J., HOFFMANN, M., A cyclic basis for closed curve and surface modeling, Computer Aided Geometric Design, 26(5) (2009) 528– 546, doi:10.1016/j.cagd.2009.02.002
- [8] RÓTH, Á., JUHÁSZ, I., Control point based exact description of a class of closed curves and surfaces, Computer Aided Geometric Design, 27(2) (2010) 179–201, doi: 10.1016/j.cagd.2009
- [9] Weisstein, E. W., Inellipse, From MathWorld-A Wolfram Web Resource, http://mathworld.wolfram.com/Inellipse.html
- [10] Weisstein, E. W., Trilinear Coordinates, From MathWorld-A Wolfram Web Resource, http://mathworld.wolfram.com/TrilinearCoordinates.html